



# S.6400 ISO 5211 full port 1/2"-4" hot forged brass ball valves



## **Quality:**

- 24h 100% seal test guaranteed
- Dual sealing system allows valve to be operated in either direction making installation easier
- No metal-to-metal moving parts
- No maintenance ever required
- Silicone-free lubricant on all seals
- Chrome plated brass ball for longer life

#### **Body:**

- Hot forged sand blasted, nickel plated brass body and cap sealed with Loctite® or equivalent thread sealant
- ISO 5211 and DIN 3337 mounting flange for universal connection to actuator
- Finest brass according to EN 12165 and EN 12164 (formerly DIN 17660 and UNI 5705-65) specifications

## Stem:

- Blowout-proof nickel plated brass stem
- Two FPM O-rings at the stem for maximum safety

## Sealing:

• Reinforced PTFE self-lubricating seats with flexible-lip and wear compensation design

## **PED Directives:**

 Assessment according to Pressure Equipment Directive 2014/68/UE module B+D by Pascal (1115)



#### **Threads:**

• EN 10226-1, ISO 228 parallel female by female threads

#### Flow:

• 100% Full port for maximum flow

## Handle:

• ISO 5211 actuator mounting pad allow direct mounting of *RuB* electric and pneumatic actuators, with no bracket or coupling required

## Working Pressure:

- 40 Bar (600 PSI) up to 2", 30 Bar (450 PSI) over 2" non-shock cold working pressure
- For use with dangerous fluids temperature rating is -20°C +60°C and pressure rating is 5 bar

## **Working Temperature:**

- -20°C (-4°F) / +170°C (+350°F)
- **WARNING**: freezing of the fluid in the installation may severely damage the valve

## **Options:**

- s.64 configuration featuring NPT taper ANSI B.1.20.1 female by female threads, unplated body, reinforced seats and brass or stainless stem
- Configuration for use with slurries or liquid bearing abrasive particles
- Rack and pinion pneumatic actuator (spring return or double acting)
- Compact power electric actuator for some sizes
- Manual lockable handle

## **Upon Request:**

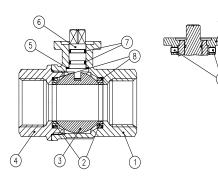
• Custom design

#### Approved by or in compliance with:

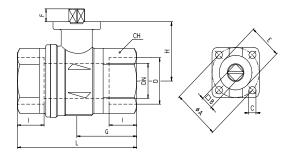
• GOST-R (Russia)

- Hygiene and epidemic center in Moscow city (Russia)
- UkrSepro (Ukraine)
- RoHS Compliant (EU)
- EAC Declaration of conformity (Russia-Kazakhstan-Belarus)

NOTE: Approvals apply to specific configurations/sizes only.





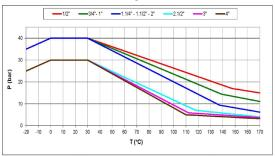


Valve ball seats and stem configuration of valves over 2" is different.

#### **Torque for Actuator Sizing N.m**

Delta P $\rightarrow$	0 ÷ 15	Bar	40 Bar		
			(30 Bar over 2")		
Valve size	To	To	To	To	
vaive size	open	close	open	close	
1/2"	2,8	1,7	2,8	1,7	
3/4"	3,8	2,3	3,8	2,3	
1"	7,1	4,2	7,1	4,2	
1.1/4"	11,7	12,6	13,6	12,6	
1.1/2"	24,9	20,3	30,9	20,3	
2"	29,6	25,1	37	25,1	
2.1/2"	42	42	105	105	
3"	102	102	120	120	
4"	186	186	225	225	

**Pressure-Temperature Chart** 



	Part Description	Q.ty	Material	
1	Nickel plated body	1	CW617N	
2	Ball seat	2	PTFE graphite filled 15%	
3	Chrome plated ball	1	CW617N	
4	Nickel plated end-cap	1	CW617N	
5	Washer	1	PTFE carbon filled 25%	
6	Nickel plated stem O-ring design	1	CW617N	
7	O-Ring	2	FPM	
8	O-Ring	2	FPM	
9	Black anodized flange (only from 2.1/2" to 4")	1	Aluminum	
10	Grub Screw (only from 2.1/2" to 4")	2	CB4FF	

Code	S64D00	S64E00	S64F00	S64G00	S64H00	S64100	S84L00AM	S84M00AM	S84N00AM
D (inch)	1/2	3/4	1	1 <sup>1/4</sup>	11/2	2	21/2	3	4
DN(mm)	15	20	25	32	40	50	65	80	100
l (mm)	15.5	18	21	23	24.5	26.5	32	35	41.5
L (mm)	75	80	90	110	120	140	156	177	216
G (mm)	30.5	37	45.5	52	59	67.5	78	88.5	108
H (mm)	31	38.5	42.5	55.5	62	69	89	96	111
CH(mm)	27	32	41	50	55	70	85	99	125
ØA(mm)	36	36	36	50	50	50	70	70	70
□B(mm)	9	9	9	11	11	14	17	17	17
C (mm)	5.6	5.6	5.6	6.6	6.6	6.6	8.5	8.5	8.5
E(mm)	25	25	25	35	35	35	55	55	55
F(mm)	7.5	8.5	8.5	10	10	14.5	18	18	18
Flange connection DIN ISO 5211 DIN 3337	F03	F03	F03	F05	F05	<b>F</b> 05	F07	F07	F07

Ball valves are marked CE on end cap from 1.1/4" to 4" as follow:
CE 1115 cat IIIB+D PS: 5 GAS TS1: -20°C TS2: +60°C

#### **Torque correction factors**

Valve torque can vary according to operating frequency, temperature and friction characteristics of the media.


If media has more or less friction than water, multiply torque by the following factors.

Lubricating oils or liquids	0.8
Dry gases, natural gas, superheated steam	1.5

Slurries or liquids bearing abrasive particles 1.5÷2.5

Ask for additional information on the whole range of *RuB* valves and consult with your supplier for special applications.

#### **Pressure Drop Chart**



RuB endeavors to provide comprehensive information about the installation, maintenance and operation of its products. For more details or clarification, please contact us. RuB reserves the right to change or modify product design, construction, specifications, materials or the information herein without prior notice and without incurring any obligation to make such changes and modifications on RuB products previously or subsequently sold. Content of this document is proprietary to RuB and it may not be copied in part or in whole without prior written authorization from RuB. Recommendations on application design and material selection are based on available technical data and are offered as suggestions only. Pressure and temperature ranges are for generic use of the products. Each user should make his/her own tests to determine the suitability for his/her own particular use. RuB offers no express or implied warranties concerning the form, fit, or function of a product in any application. RuB does not accept liability for resors or omissions. Any undated reference to a code or standard shall be interpreted as referring to the latest edition. RuB and logo are registered trademarks of Rubinetterie utensilerie BONOMI srl. Other logos are property of respective owners. X(£56400 - Rev; 3723

RuB - www.rubvalves.com - sales@rubvalves.com - Phone: +39 030 212441 - Fax: +39 030 2629498 - Via Padana Superiore, 27/29 Frazione Ciliverghe 25080 Mazzano (Brescia) Italy RuB Inc. - www.rubinc.com - sales@rubinc.com - Phone: +1 (952) 857 1114 - Fax: +1 (952) 857 1118 - 4401 Dean Lakes Blvd. Shakopee, MN 55379-2715 (USA)